USB2.0 InGaAs NIR CAMERA ARTCAM-0016TNIR-TEC INSTRUCTION BOOKLET



Contents

1. Attention		3 -
2. Introduction	1	6 -
3. Main Featu	ires	6 -
4. The Produc	zt	7 -
5. Connect the	e Camera	8 -
5.1. How t	to connect a camera	8 -
6. Specificatio	ns	9 -
6.1. Sensor	Specifications	9 -
6.2. Camera	a Specifications	10 -
7. External Dir	mensions	11 -
7.1. ARTC	CAM-0016TNIR-TEC	11 -
8. Spectral Se	ensitivity Characteristics	12 -
8.1. ART	CAM-0016TNIR-TEC	12 -
9. System Re	quirements	13 -
9.1. Recor	mmended System Requirements	13 -
9.2 Minim	num System Requirements	- 13 -

1. Attention

■ About this manual

- 1. Before using the camera, please read this manual thoroughly.
- 2. Please keep this manual reachable and always refer to the contents when needed.
- 3. Please contact us if the manual is lost or damaged. We will provide a replacement.
- 4. We cannot guarantee the safety of improper uses of the camera.
- 5. For your safety, please follow the directions of this manual.
- 6. All contents are subject to change.
- 7. Images in this manual may have been simplified to be easier comprehended.
- 8. Please contact us if you find any unclear points or mistakes in this manual.
- 9. Quoting, copying or altering some or all parts of the manual without our permission is prohibited.
- 10. We are not responsible for any lost or damages on your profits due to the use of our products.
- 11. Please understand that our oversea branches do not provide maintenance or repair services.

■ About the Icons

To keep the safety of the user, other people and their properties, please pay attention to the following icons.



Warning

If the user fails to follow the instruction, serious injury or death may occur.



Caution

If the user fails to follow the instruction, physical injury on human or damages on hardware may occur.

■ For Safe Use



• In following circumstances, please stop using the product and turn off the power immediately to prevent the risks of fires and electric shocks. If the product is defective, please contact us for repair or exchange. For your safety, please do not disassemble, modify or repair the camera on your own.

Please stop using the product and turn off the power immediately when:

- The product becomes smoky or gets extremely hot on the surface, or makes unusual smells or sounds.
- Foreign material or water gets into the product.
- The product falls and becomes damaged.
- Do not place the product on unstable surfaces. The product may be fallen and people may get hurt.



- Do not expose the product to steam or fumes to avoid electric shocks and fires.
- Do not leave the product in high temperature places such as inside of vehicles or under direct sunlight. High temperature may cause damages to the camera, or even cause fires.
- Do not cover the product with cloth or other materials. The product may get extremely hot and the heat may cause deformations on the parts or even cause fires.
- Please avoid dropping or shocking the product as the product may be damaged.
- Do not touch the cable with a wet hand. Such action may cause electric shocks.
- Please avoid continuously contacting the surface of the camera to your skin when the camera is being used. The surface temperature of the camera may cause burns.
- Other Notices
- Please do not use the camera under strong lights such as sun light for a long period. Also please do not expose the camera under strong lights even when the product is not being used because the sensor might be damaged.

Maintenance

• Wipe the dirt on surface with soft cloth or tissue paper. Do not use alcohol, thinner or benzene to avoid damaging the surface paints.

Electro Magnetic Interference

• The camera may interference with electronic devices such as TV and radio. Please do not place the camera next to such equipment.

■ Export Control

This product is a List Control item subject to the Foreign Exchange and Foreign Trade Act and its relevant legislations No.1 10 (2) and (4). To export this product from Japan, obtaining export licenses from the Ministry of Economy, Trade and Industry is required. It is also necessary for our company to manage the information of users and the purposes of use. If the end users or purposes of use change after the purchase and thus cause the need to apply export licenses from Ministry of Economy, Trade and Industry, please contact the sales representative in advance.

About the Japanese Security Export Controls, please refer to the webpage for Security Export Control Policy, The Ministry of Economy, Trade and Industry:

http://www.meti.go.jp/policy/anpo/englishpage.html

■ Guarantee

To save the environment, we do not issue warranty in printed format. Instead, all records of the warranty periods, delivery dates and the customer information are well kept in our system.

For more details, please refer to the sites below:

Hardware Warranty: http://www.artray.us/download/artray_warranty.pdf

2. Introduction

ARTCAM-0016TNIR-TEC adopts 128 x 128 InGaAs (Indium gallium arsenide) sensor. The cameras have a high sensitive spectral response from 950 nm to 1700 nm.

ARTCAM-0016TNIR-TEC adopts USB2.0 interface, so image data can be delivered to PC directly without a capture board. Also, this camera is equipped with an on board memory which avoid data missing during transfer.

3. Main Features

NIR Detection with High Sensitivity

The InGaAs sensor can detect radiation invisible to human eyes and CCD/CMOS cameras in the wavelength range between 950 nm to 1700 nm bond.

High Resolution, High Frame Rate

ARTCAM-0016TNIR-TEC uses 128 x 128 pixel sensor and delivers high-speed imaging at 258 frame/second.

USB2.0 Interface

This camera adopts USB2.0 interface, so the data can be delivered to PC directly. No capture board is needed.

TEC(Thermoelectric Cooling) Function

ARTCAM-0016TNIR-TEC equipped with Thermoelectric Cooling function to improve the data reliability.

· InGaAs Camera Viewer Software

The camera comes with ART-VIEWER the bonded viewer software (Windows 7/8/10). With this software, users can easily preview images, save images and change camera settings.

Software Development Kit

For customer who prefers to create their own image processing software or use our camera with other applications, we provide SDK upon requests.

4. The Product

- 1) Camera
- 2) USB Cable Type A-B connector cable, 3m approx.
- 3) AC adapter (DC12V)
- 4) Introduction Booklet
- 5) Viewer software/Device Driver CD
- 6) Software Development Kit, ARTCCM-SDK

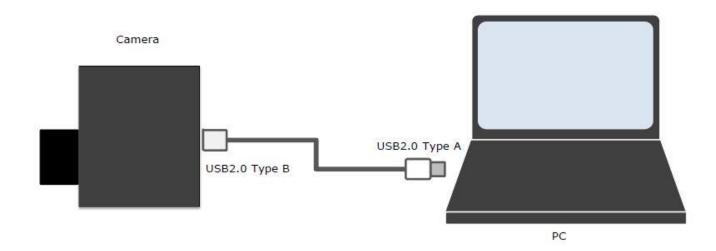
<Options>

- 1) NIR Lenses (C Mount Lens)
- 2) 5m extension cable with USB2.0 repeater

5. Connect the Camera

5.1. How to connect a camera

Please connect the camera with our standard USB 2.0 cable, when used with notebook PC or desktop PC, etc.



6. Specifications

6.1. Sensor Specifications

Model	ARTCAM-0016TNIR-TEC
Sensor Type	InGaAs Image Sensor
Sensor Model	G12242-0707W
Number of effective pixels	128(H) × 128(V)
Active Imager Size	2.56(H) × 2.56(V)mm
Scan Mode	Progressive Scan
Pixel Size	20(H)x20(V)μm
Detected Wavelength	950nm \sim 1700nm
Operability	≥99%
Shutter Type	Global Shutter
Frame Rate	258fps
Shutter Speed	1/1000000 ~ 0.013107 sec
Detectivity	1μV/e-
Full Well Capacity	1000Ke-
A/D Resolution	14bit
Synchronization System	Internal Synchronization

6.2. Camera Specifications

Interface	USB2.0 Bulk Transfer
Lens Mount	C Mount
Power	DC12V
Power Consumption	Under Approx.20W
Ambient Conditions	Operating Temperature/Humidity : 0~35°C/10~80% (Non condensing) Storage Temperature/Humidity : 0~60°C/10~95% (Non condensing)
External Dimensions	71.5(W) × 61.5(H) × 61.5(D)mm *Lens, tripod and cables not included
Weight	Approx. 350g *Lens, tripod and cables not included

6.3. Camera Function

6.3.1. Shutter Speed Setting

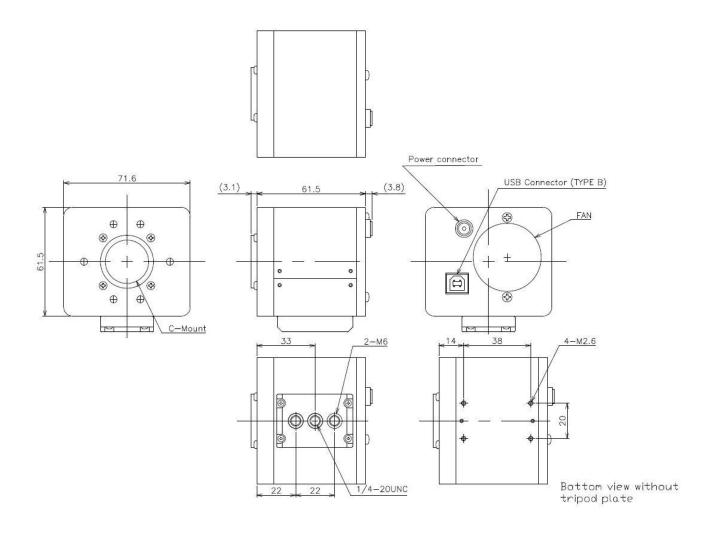
The exposure time (electronic shutter speed) can be set of the camera. The exposure time can be calculated by the following formula:

Exposure Time = Shutter Value * 0.2 [µsec] (Setting Range 5 ~ 65535)

Exposure Time (min) = 5 * 0.2 = 1 [µsec.] = 1/1000000 [µsec.] Exposure Time (max) = 65535 * 0.2 = 13107 [µsec.] $\Rightarrow 1/76.29$ [msec.]

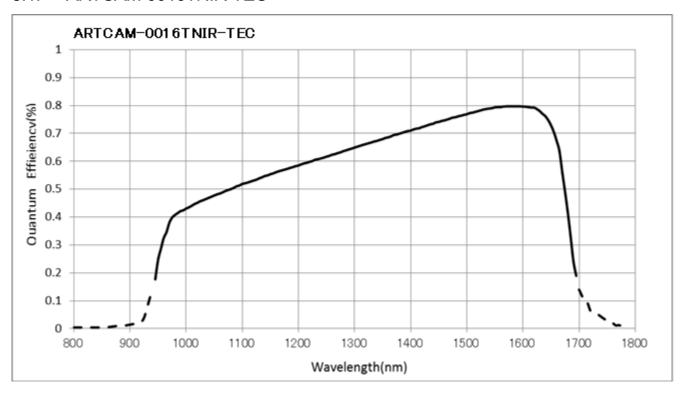
7. External Dimensions

7.1. ARTCAM-0016TNIR-TEC



8. Spectral Sensitivity Characteristics

8.1. ARTCAM-0016TNIR-TEC



9. System Requirements

9.1. Recommended System Requirements

• Intel chip set, Southbridge above ICH6

• CPU: Intel Core2duo 2.4GHz or higher

Memory: ≥512MBOS: ≥Windows 7

9.2. Minimum System Requirements

• USB2.0 Enhanced Host Controller

CPU: Intel Pentium4 1.7GHz or higher

Memory: ≥256MBOS: ≥Windows 7



- Please refer the restrictions below when you use ARTCAM.
- (1) Recommended System Requirements

If the system specifications do not meet the requirements recommended above, it may be difficult to run at the maximum frame rate. In order to make full use of the camera, please prepare a PC with the above recommended specifications.

(2) USB Cable Extension

We cannot guarantee the functionality of the camera if the user adopts extension cables or repeaters which are not confirmed by us. With the extension cables or repeaters, the bandwidth of transfer may differ, and thus caused malfunctions such as a low frame rate or recognition failure on the camera.

What may cause the problem is that the regulation of the power lines becomes not enough, and so causes impudence mismatch on data signals.

*For the recommended extension cable, please contact our sales department. (TEL: +81-3-3389-5488)

ARTRAY CO., LTD. Obtained ISO 9001: 2015 2018/9/17 1-17-5 Kouenjikita, Suginami-ku, Tokyo 166-0002 Japan

Tel: +81-3-3389-5488 Fax: +81-3-3389-5486 Email: sales@artray.us URL: www.artray.us